

National Law School of India University Scholarship Repository

Articles

Faculty Publications

8-30-2024

Decision Time: Illuminating Performance in India's District Courts

Varsha Aithala Anushka Sachan Srijoni Sen Himanshu Payal

Chiranjib Bhattacharya

Follow this and additional works at: https://repository.nls.ac.in/nls_articles

Part of the Courts Commons, Judges Commons, and the Legal Profession Commons





Decision time: illuminating performance in India's district courts

Varsha Aithala¹, Anushka Sachan¹, Srijoni Sen¹, Himanshu Payal² and Chiranjib Bhattacharya²

¹National Law School of India University, Bangalore, India

²Department of Computer Science and Automation, Indian Institute of Science, Bangalore, India **Corresponding author:** Anushka Sachan; Email: anushkas356@gmail.com

Received: 08 September 2023; Revised: 10 April 2024; Accepted: 01 May 2024

Keywords: case administration; court performance; judge working strength; productivity

Abstract

Studies on court administration in India have so far focused their attention largely on caseload management and judge strength of the higher judiciary. In-depth investigations of the performance of India's lower courts, the primary loci of a citizen's contact with the judiciary, are rarer, largely due to the lack of available data at scale. We conduct a quantitative analysis of a large dataset of more than 1700 Indian district courts between 2010 and 2018, to assess court performance through the measure of timeliness of case disposal. We use median days to decision—the median number of days it takes for a district court in India to decide a case. We aim to understand the impact of well-established factors—working strength and tenure of judges, case administration, age distribution of cases, and category or case type—against district courts' performance. We find that court type and nature of cases are important predictors of a district court's performance, and that the total number of judge working days and average bench strength are not good indicators of courts' performance—the workload per judge being actually lower in low-performance district courts, compared to high-performing courts. Our study also reveals the strengths and weaknesses of the available judicial data platforms and points toward reforms in judicial administration to address these concerns.

Policy Significance Statement

Our study of India's lower courts demonstrates that court administration practices are one of the key factors in the performance of district courts. Focus on improving case management, effective case categorization, and streamlined administrative processes, rather than an increase in the number of judges, can have a more substantial impact on court performance. Data management and data-driven decision-making have been recognized as important pillars of the judicial reform effort; however, much needs to be improved, especially at the level of the district courts, in improving data quality and accuracy.

1. Introduction

Since the early 20th century, efforts have been made to address the issues of pendency and delays that have plagued Indian courts. A core pillar of access to justice is the equal accessibility of judicial systems, in order to deliver individually and socially just results. Currently, huge backlogs and pendency continue to



[👔] This research article was awarded Open Data badge for transparent practices (see the Data Availability Statement for details).

[©] The Author(s), 2024. Published by Cambridge University Press. This is an Open Access article, distributed under the terms of the Creative Commons Attribution licence (http://creativecommons.org/licenses/by/4.0), which permits unrestricted re-use, distribution and reproduction, provided the original article is properly cited.

deter litigants from approaching law courts, militating against equitable access and eroding public trust in courts. This also has serious economic consequences (Marciano et al., 2019).

Much of the literature on the functioning of the judiciary and caseload management focuses on the appellate courts of India, the Supreme Court and state High Courts (Dhavan, 1978, 1986; Chemin, 2007; Balakrishnan, 2008; Robinson, 2013; Chandra et al., 2017), leaving out the lower judiciary, the very first point of institutional contact with the judiciary for a majority of Indians, which "provide the most thorough measure of litigation activity."¹

According to the Supreme Court's "National Policy and Action Plan for Implementation of Information and Communication Technology in the Indian Judiciary" (2005), India has around 2066 courts that make up the lower judiciary, spanning 746 districts. The lower judiciary encompasses a wide variety of courts (see Figure 1), and this structure varies from one state to another. As of March 2024, a total of 44,084,192 cases are pending in these courts of which 10,890,880 are civil cases and 33,193,312 are criminal cases; and 11,977,866 cases remain pending for over 3 years (National Judicial Data Grid, 2023).

In recent times, much emphasis has been given to the digitization of management and monitoring of cases at every individual court (Supreme Court of India, N.C.M.S, 2015). This led to the setting up of the National Judicial Data Grid ("NJDG") through the joint efforts of the Supreme Court's e-Committee, the Department of Justice, and the National Informatics Centre. The NJDG provides access to judicial proceedings and decisions by collating publicly available open-content information from the courts (National Judicial Data Grid, 2023). It contains a nuanced analysis of the pending cases and the different stages at which they are listed in courts. This repository of case information serves as a platform to analyze predictors that could determine the fate of a case, and therefore extends transparency by making this data available to litigants, policymakers, and researchers alike.

Such resources collating real-time information on orders, judgments, and case details from courts as part of the e-Courts Project are a welcome step. However, so far, there have been limited nation-wide, empirically driven studies of India's lower judiciary (Aithala et al., 2021). Where district courts formed the subject of studies, they tended to focus on specific court complexes or regions (Jha, 2012; Krishnan et al., 2014; Mahadik, 2018).² A chief reason for this gap was the significant challenges faced by researchers in accessing error-free data on the functioning of the lower courts and the absence of comprehensive analysis and rationale on factors contributing to delay in case resolution. Without such strong data, it became challenging to develop a tailored judicial policy framework for India that focused attention on factors such as the lower courts' location, scope and jurisdiction, allocation of resources, and related factors.

Now, using publicly available case-related data extracted by the Development Data Lab ("**DDL**") from district courts' digital data platform, our study makes a concerted effort to understand the performance of lower courts in India and the challenges they face in decision-making. Such analysis is an important aspect of court management and system planning (Engel and Weinshall, 2020).

Court performance is a complex concept with several meanings depending on the context and jurisdiction. In this article, we use a specific quantitative measure of performance determined using the median number of days it takes a district court in India to decide cases. Several approaches have been tested in the past. Dakolias (1999), in an international comparative study, has used variables such as yearly filed cases, disposed cases, pending cases, clearance rate, congestion rate, the average duration of each case, and the number of judges per one lakh (0.1 million) inhabitants. Schauffler (2007) identified 10 indicators for court performance, including access and fairness, clearance rates, time to disposition, age of active, pending caseload, trial data certainty, reliability and integrity of case files, collection of monetary penalties, effective use of jurors, employee satisfaction, and cost per case. Other studies have

¹S. Kalantry et al., "Litigation as a Measure of Well-Being" (2013) 62 DePaul L Rev 258.

² Few recent exceptions to this include a large-scale empirical study of the relationship between case pendency and socioeconomic factors in district courts across 496 districts in 25 Indian States using pendency data gathered from the National Judicial Data Grid by Aithala et al. (2021) and a study of judicial efficiency at the Indian Supreme Court, 24 high courts and district courts falling within their jurisdiction, using pendency data gathered from the annual reports of the Supreme Court from 2015 to 2019 by Dawer (2022).

Hierarchy of Courts in India

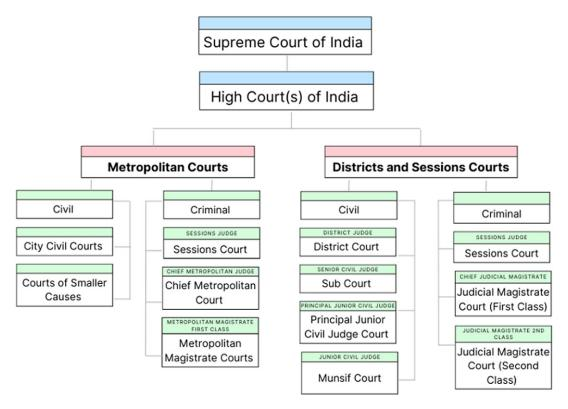


Figure 1. Hierarchy of courts in India.

selected several combinations of these factors to conduct a similar examination (Schneider, 2005; Rosales-Lo'Pez, 2008; de Castro, 2009; Demirovic et al., 2016; Beldowski et al., 2020).

So far, except for a few studies in Brazil, this topic has been discussed mainly in a European (Dakolias, 1999; Demirovic et al., 2016; Agrell et al., 2020; Beldowski et al., 2020; Spaić and Dordević, 2022) or US context (Christensen and Szmer, 2012). We study court performance in a populous, middle-income country setting with particular attention to the district judiciary, which forms the first formal source of adjudication of people's rights.

We examine court performance measured in median days to decision (**MDD**), through independent variables relating to: court administration—in terms of case categorization, age of case and case management and judges—through their working strength, term, and workload, which are further elaborated in the section "Methodology".

Our approach consists of the following. First, we devise a single measure for court performance to test it against quantitative factors that have an effect on case disposal rates. These factors help in going beyond a sole measure, that is, the number of judges present in a court, to ascertain the performance of a given court. Second, we focus on courts of comparable jurisdiction, with similar powers and functions, using large-scale, longer time series data. Accordingly, we create a dataset consisting of all Courts of the Chief Metropolitan Magistrate (**CMM**), the Chief Judicial Magistrate (**CJM**), and the District and Sessions Courts in India. To best assess the impact of the factors identified in our research questions on the performance of these courts, we then take the top and bottom $\sim 1\%$ percentile of district courts in terms of their days to decision. Third, having identified both the courts and the factors affecting performance, we perform several tests in an attempt to understand how these factors affect court performance.

2. Understanding court performance

Access to justice has long been understood as the most basic human right of a modern, egalitarian legal system that purports to guarantee the legal rights of all. In their seminal work, Garth and Cappelletti (1978) describe how delay in justice delivery means inaccessible justice, which has a "devastating effect," particularly on the economically weak, forcing them to abandon their claims or settle for much less than their entitlement.

In India, several attempts have been made to determine factors for heavy caseloads and slower case disposals in courts (Chemin, 2012; Amirapu, 2021; Mishra, 2023). Delays in decision-making in district courts have been attributed to the uneven workload of the judiciary, the uneven demand and supply side of the litigation process, vacancies, and inadequate case management systems (Supreme Court of India, N. C. M. S, 2015). Much of the Indian State's response to addressing questions of efficiency of judicial systems has been directed at increasing the number of judges and improving the judicial infrastructure (Rankin, 1925; McCree, 1981; Gabrys, 1998; Supreme Court of India, N. C. M. S, 2015), thereby, concentrating on the supply side of the issue, critiquing that bench strength has not been commensurate with the number of cases to be dealt with. From as early as 1925, in the Report of the Civil Justice Committee (**Rankin Committee**), up to the implementation of the National Court Management System's unit system-based model backed by the Supreme Court, all official reports emphasize on improving or gauging the required judge strength to improve court performance.

While constant deliberations and attempted reforms have led to an increase in the number of judges, the problems of pendency and congested courts remain. As an illustration, between January 2008 and January 2024, the total number of judges at the country's highest court, the Supreme Court, increased from 25 to 34 (full sanctioned bench strength) and at the regional appellate courts, the High Courts, increased from 594 to 783 (at 70% sanctioned strength). During the same period, case pendency on the other hand increased exponentially from around 37,89, 986 cases in 2008 (46,926 in Supreme Court and in 37,43,060 high courts) to 62,91,692 cases by January 2024 (80,221 in the Supreme Court and 62,11,471 in high courts) (Supreme Court of India, 2008; Press Information Bureau, 2024). Institutionalized remedies of increasing the judge strength therefore appear to do little, if anything, in increasing the performance of courts in terms of disposing cases (Beenstock and Haitovsky, 2004). In fact, conversely, increasing the number of judges in a court may lead to reduction in backlog of cases (Rabiyath and Rupakula, 2010) which might give rise to the incentives to the litigating parties, causing congestion in courts (Beenstock, 2001; Rosales-Lo Pez, 2008).

In parallel, much work has been done to understand the development and growth of society through the efficiency of judicial institutions (Kumar and Singh, 2022; Gupta and Bolia, 2024). Our paper is strongly influenced by the methodological literature assessing case dispositions. To this end, Ahsan (2013) and Amirapu (2021) use the fraction of district and session court cases resolved within 1 year, and Chemin (2012) and Boehm and Oberfield (2020) use congestion as a marker for efficiency of the court and assess it against the pending cases in the High Courts. This article is therefore informed by the importance of studying the "pendency problem" which has strong implications on the judicial performance of India's district courts.

Historically, it is believed that court performance can be managed by increasing the number of judges, consequently increasing case disposal rates (Law Commission of India, 1987a, 1987b, 2014). In our study, we interrogate this assumption, and look at other less-studied factors relating to court administration and the composition of cases in a court (Manivannan et al., 2023), which cannot be studied using purely qualitative methods. Drawing from Micevska and Hazra's (2004) measures for determining court congestion, we design our own measures to understand the systemic factors or constraints that affect the time taken to dispose of a case in a district court in India. More recently, Niti Aayog, the Indian government's policy think tank, suggested the introduction of a "judicial performance index" to help state High Courts as well as chief justices of High Courts track the performance of district courts and suggesting process improvements for reducing delay in subordinate courts (NITI Aayog, 2017). In our

study, we choose district courts because of their unique position in the judicial hierarchy, and as they hear most cases by number and volume (Dhavan, 1977; Sathe, 2002).

Our measures include administrative indicators such as the time taken between hearings and factors related to the type of case being heard. An effective way of examining this is through a detailed empirical analysis of case-related time series data of district courts, as we have done. While previous studies have mentioned court performance as a concept in conjunction with others like pendency and delay (Law Commission of India, 2014; Kumar and Singh, 2022), no study so far has focused on a systematic, data-driven understanding of the interactions between these factors determining the performance of the lower judiciary across the country. Thus, the Indian legal system's challenges remain unresolved.

Our main hypothesis is that while the policy narrative in India focuses significantly on addressing delays by adding more judges (Law Commission of India, 2014; Ministry of Law and Justice, Government of India, 2022³), this measure does not explain the variation in performance of the courts in terms of time to decision, that is, comparable courts with more judges or with higher judge days, do not decide cases faster. While Europe-based studies like those conducted by Ippoliti and Tria (2020) collate, from earlier research, several input and output methods to measure the efficiency of the judiciary such as the time needed to settle a case, the number of cases completed by a court, technical efficiency scores, and clearance rates, these measures are not sufficient to understand the complicated concept of court performance in a vastly diverse, rapidly growing country like India, and a data driven approach is more suited. The uniqueness of our paper is therefore its focus on using data to highlight other significant factors that could explain variation in court performance in India, such as judge term and working strength, the administrative categorization of the court, case management practices, and the types of cases filed before district courts.

3. Methodology

To better address the gaps in understanding court performance identified in the section "Understanding court performance," we propose a single measure for performance and test probable factors that affect case pendency against this measure. The aim of this study is to explore the main factors that impact court performance and reveal underlying causes for delays that are not addressed through current policy prescriptions. In this article, our focus is on court performance determined by the time taken by a district court to decide a case. We rely on historical data to make this determination and use MDD of all cases available in the judicial dataset that we created for this purpose. MDD is the time taken to arrive at a decision for 50% of these cases. We do not use the arithmetic mean number of days to decide a case, as it is heavily affected by outliers. The MDD is a reliable measure of court performance as we have considered both demand (filing) and supply (judge strength, caseload, court administration) factors of case pendency in its design (Micevska and Hazra, 2004; Voigt, 2016; Ippoliti and Tria, 2020; Gupta and Bolia, 2024). Scholars have also pointed to the advantage of using decision time as an easily measurable value of court performance (Yeung et al., 2022).

3.1. Determining court performance

Studies around the world have identified qualitative (Beenstock and Haitovsky, 2004; Staats et al., 2005) and quantitative (Dakolias, 1999; Espinosa et al., 2017; Marciano et al., 2019) factors that could, in various combinations, impact court performance. Our aim is to quantitatively understand the main challenges to court performance by studying the following factors in relation to the MDD of cases across district courts in India.

These research questions have been crafted by interrogating the underlying assumption that augmenting the number of judges in a courtroom will potentially have an elevating effect on case disposal rates.

³ The National Mission for Justice Delivery and Legal Reforms set up in 2011 was responsible to develop a coordinated approach for phased liquidation of arrears and pendency in judicial administration.

However, since this measure does not explain the variability in days to decision in comparable courts, we supplement MDD with factors that could explain such a variation in case disposal rates (Micevska and Hazra, 2004; Manivannan et al., 2023; Gupta and Bolia, 2024). These factors were formulated and selected for our assessment as they contribute to the duration of case disposal beyond the addition of judges in a court.

1. Does performance depend upon the administrative categories of courts of first instance?

Is there a difference in performance between district courts with different administrative jurisdictions?

2. Does court performance depend on judges' strength, tenure, and workload?

A common policy prescription to address judicial delay has been to increase the number of judges (Rankin, 1925; McCree, 1981; Gabrys, 1998; Spaić and Dordević, 2022) or have concentrated attention on calculating required judge strength (Gopal, 2016).⁴ This question looks at the relationship between the working strength of judges in a court, their tenure, the workload per judge, and court performance.

3. Is district court performance affected by case management practices?

Using the measure of "days from case filing to first hearing" as a proxy for case management, we study how this impacts court performance. Case filing is considered more appropriate as the constraints that a court experiences during filing are more significant to the subsequent judicial process than the date of decision (Yeung et al., 2022).

4. How does the distribution of age of cases impact court performance?

We look at disposed cases and calculate the number of days between their filing and disposal. This aims to understand how new and delayed cases may be dealt with differently in courts with high MDD and courts with low MDD.

5. Does courts' performance vary depending on the type of case filed?

Do the type and the number of cases filed in a court have an impact on the outcome delivered by the court?

3.2. Data source

To understand the various factors related to court performance that we analyze in this article, we required a data repository containing large-scale, longer time series data on all district courts in the country. We began with the judicial data repository created by the DDL, which is India's largest open judicial data repository available under an open data license. The DDL judicial data repository houses case data scraped from the government's e-courts platform, the "NJDG," with case log entries from the lower courts. This includes the dates of case registration, filings, and hearings. It also contains details of the litigating parties, case disposition, and final decision. Apart from this, DDL also has data on the judges deciding these cases such as their official designation and tenure, as available on the e-courts platform (Development Data Lab, 2021).

⁴ Mohal Gopal, "Note for Calculating Required Judge Strength for Subordinate Courts for Submission to the Hon'ble Supreme Court of India as per its directions to NCMS" in Imtiyaz Ahmad ν State Of UP & Ors. Criminal Appeal No 254-262 of 2012 https://gmohangopal.org/.

Factors	Definitions
Case category	The procedural category that a case is allocated on registration in the district court, which is set out under a state's rules of practice for courts
Case disposal time	Difference between case filing date and decision date
Court workload	Total number of cases decided in a district court against average number of judges serving in that court for each year
Judge tenure	Total number of days that a judge serves in a district court
Judge working days	Total number of days in a calendar year that a judge works in a district court, for each year
Judge working strength	Number of judges appointed in a district court at a given time against the number of vacancies filled. This is an important marker to show the number of judges present in a district court on a daily basis
Judge workload	Assessed for the number of Judge Working Days, as the ratio of total number of judges in a district court, to the total number of cases disposed per judge for each year

Table 1. Factors of court performance

3.2.1. District court performance dataset

The DDL repository contains data from 7253 unique courts that represent the totality of the lower judiciary in India. To study court performance, we focussed on courts of comparable jurisdiction, with similar powers and functions. Using the DDL repository, we created the "District Court Performance Dataset" ("**DCPD**") consisting of all Courts of the CMM, the CJM, and the District and Sessions Courts in India (refer Figure 1), 1,775 courts, and the cases filed in these courts for the period 2010–2018.

We then calculated "**MDD**" for each of these 1775 courts as a preliminary indicator of their performance. MDD is defined as:

MDD = *Median*([*Date of decision for case* – *Date of filing for case*])

The DCPD comprises all categories of cases adjudicated in that district, whether civil or criminal. For each district court, we considered only decided cases with valid filing and decision dates and cases where the decision date was on or after the filing date. We then statistically derived our identified factors for the caseload and judgeship of these courts to study the impact of these factors on court performance, as set out in Table 1.

The table's components and factors are derived from established practices and data sources within the judicial system,⁵ ensuring reliability and relevance for the assessment conducted in our paper and are pertinent to assessing the time taken to decide a case within a district court setting.

To explain these factors, we need to understand the following related concepts:

- **Caseload** is the total number of cases a judge in a district court adjudicates on, on a daily basis. This further aids in the calculation of congestion and case clearance rates.
- **Congestion rate** is calculated as the ratio of cases older than a year to cases disposed. Standard indicators being caseload per capita and caseload per judge.

⁵ The Supreme Court and each High Court publishes their own case categories and types, which divide the cases into administrative categories that are therein divided on the basis of jurisdiction, pecuniary, and subject matter. For example, please see: https://karnatakajudiciary.kar.nic.in/noticeBoard/casetypes.pdf.

To best assess the impact of the factors identified in our research questions on the performance of these courts, we then took the top and bottom \sim 1% percentile of district courts in terms of their MDD, and labeled them as "High Median Days" courts ("**HMD courts**") and "Low Median Days" courts ("**LMD courts**"). A total of 15 HMD courts and 15 LMD courts were thus identified.

3.3. Limitations

As we explain earlier, we borrow from Micevska and Hazra's (2004) study on court congestion in India, and design our own method to explain the constraints to case disposal that district courts in India face. We recognize that such an approach at generalization is quite reductionist and may serve a limited role in understanding complex cultural legal problems (Peter De Souza, 2022). We acknowledge that quantifying court performance and applying judicial indices must be done in a more pluralist manner, grounded in the local cultural context.

Our study makes certain basic assumptions. First, we assume that each district court judge covered in our sample is working at the same level of efficiency as the others. We also limit our analysis of court performance to the working of judges and the processing of cases. However, in practice, other aspects such as court staff, infrastructure, and budgets are equally important to consider.

Second, to paint a holistic picture of how courts perform in India, it is important to consider judges' work not in silos but through factors that affect the filing and disposal of the cases overall. In this article, we do not seek to divide judges' workload by case type or the number of cases assigned to them in a day. Instead, we consider the daily working strength of judges present in district courts for our analysis. The workload of a judge is defined as the overall time taken to dispose of a case—this has been done because we do not have the data to gauge the amount of time a judge takes to prepare a case outside of court, or the amount of time it takes for the registration and preparation of cases before they are heard. As such, an important caveat in our study is that we do not draw conclusions about the quality of judicial decision-making.

Finally, as we explain in the section "Data source," the study is entirely based on the data scraped by the DDL from the Indian e-courts platform. As earlier Indian studies have pointed out, in the absence of a "coherent centralized approach to judicial data collection and dissemination" in the country, there is "widespread variation in the quality and quantity of accessible court data across the different states in India, especially at the district level" and "...basic measures of court performance and of the state of litigation, such as institution rates, disposal rates, and pendency rates, are not easily available for several districts in India" (Krishnaswamy et al., 2018). In spite of these shortcomings, the e-courts platform remains the primary and official source of information for the justice delivery system in India. We have taken several steps to address incomplete or inconsistent entries in the DCPD. To address erroneous data entries, we have eliminated entries with missing date values, invalid filing and decision dates, and with discernible errors such as where the decision date was on or after the filing date. Spelling and capitalization inconsistencies in text-based metadata entries were also standardized across the DCPD dataset.

4. Empirical analysis

This section looks at each of the factors identified in the research questions, and assesses its impact on court performance, by studying the operation of each factor on HMD and LMD courts.

4.1. Administrative categories of courts and impact on court performance

Articles 233–237 of the Constitution of India lay down the provisions for the setting up of the subordinate judiciary in India. These courts form a part of India's lower level of judiciary, which ascends to the High Courts and the Supreme Court, administratively laying out the levels of powers that the judiciary exercises.

In this article, we analyze the main factors impacting performance of India's district courts. For this, we built the DCPD from 1775 courts considering the courts of the District and Sessions judges ("**DJ**"), additional district courts, courts of "CJM" and additional CJMs, courts of the "CMM" and additional chief metropolitan judge as functionally equivalent.

The highest court in every district is the District and Sessions courts—"district" court for civil cases, acting as the "sessions" court for its criminal jurisdiction. At this level, there may be one or more courts of additional district and session's judge with the same judicial power as that of the DJ. Under the civil jurisdiction, the civil courts take on cases divided into three jurisdictions, namely, pecuniary, territorial, and subject matter jurisdiction. This has been discussed under section 15-20 of the Code of Civil Procedure ("**CPC**"). Class action suits, injunctions, recovery suits, cases related to family, property and likes are heard by the civil courts. Similarly, sections 177-188 of the Criminal Procedure Code ("**CrPC**") lays down the jurisdictions exercised by the criminal courts. Bailable and non-bailable offences such as public nuisance and terrorism, respectively; and cognizable and non-cognizable offences are heard by the criminal courts.

In our analysis, as we have considered district courts and additional district courts as equivalent, the DCPD includes CJMs and Additional CJMs as well as the Principal DJ and Additional DJs. Court performance is determined as the number of days that a district court takes to decide a case. To arrive at our performance measure, we first calculated the total number of days between the date of filing and the decision date (ignoring pending cases or those with invalid dates—for instance, where the year does not begin with "20XX" and or incomplete entries). We then determined the time taken to dispose off 50% of the cases being considered and termed this as "median decision days" in column 1 at Table 2. The "mean decision days" refers to the sum of decision days for each year in each of the 30 selected courts, divided by the total number of years under review, that is, 2010–2018. The MDD for the entire set of courts in the DCPD was determined to be 190 days. We then identified the top and bottom 1% percentile of these 1775 courts in terms of their MDD (Table 2). The 15 courts comprising the top ~1 percentile, with the lowest MDD, are termed "LMD courts", and correspondingly, the 15 courts comprising the lowest percentile with highest MDD are termed the "HMD courts." From Table 2, it is clear that the MDD is much lower than the mean decision days.

4.1.1. Observations

Table 2 lists out the 15 LMD and 15 HMD courts we have selected from the DCPD, their geographic location and their MDD and mean decision days. We note that there is a huge difference in performance between the district courts considered, taking anywhere between 5 and ~1600 days to decide 50% or more of their cases (Figure 2). Overall, the LMD courts show a low 5–8 MDD, with a majority of these courts located in the states of Tamil Nadu or Rajasthan.

In contrast, the courts performing low on our performance measure show a high MDD ranging from 1110 to 1600 days. The district courts in the state of Bihar, which has one of the lowest per capita incomes in the country, show highest MDD to arrive at decisions of cases. Three of the high MDD courts (Sitamarhi, Muzaffarpur, and Aurangabad), are located in some of India's most underdeveloped districts, which are termed "aspirational districts" by the Indian government (NITI Ayog, 2023).

An interesting observation from Table 2 read with Supplementary material (annexed) is that the LMD courts with fewer days to decision actually face a higher caseload, ranging from 674 to 71,000 cases, while the HMD courts caseload is lower, from 81 to 3400 cases.

Second, we note that only one of the LMD courts is a CJM's court, with the others mostly being District and Sessions Courts. In contrast, all the HMD courts are CJM or ACJM courts. The differences could perhaps be accounted for owing to the nature and administrative complexity of cases filed before the two kinds of courts, as well as the significant differences in procedures for administrative handling of cases at different court complexes.

LMD courts Median	Mean		D		
decision days	decision days	State name	District name	Court na	me
5	195.57	Rajasthan	Banswara	DJ ADJ,	Banswara District HQ
5	135.14	Tamil Nadu	Kanniyakumari		District and Sessions Court
	75.92			-	District court complex,
5		Tamil Nadu	Thoothukudi		hukudi
5	247.58	Uttar Pradesh	•	ACJM B	•
5	115.03	Gujarat	SURAT		Court, Bardoli
	116.55				District and Session Court
6		Tamil Nadu	Tiruchirappalli		ishment
	70.71				DJ, Mahila, III ADJ, IV ADJ
6		Tamil Nadu	Tirunelveli	Tirune	
6	209.77	Gujarat	Valsad		Court, Valsad
6	204.23	Gujarat	Porbandar		and Sessions Court, Porbandar
7	185.87	Rajasthan	Kota		Kota HQ
7	120.16	Tamil Nadu	Madurai		District Judge
8	181.56	Rajasthan	Dungarpur		Dungarpur District HQ
8	175.25	Rajasthan	Bundi		Bundi HQ
8	115.3	Rajasthan	Jaipur Metro		Railway, Jaipur Metro
8	103.65	Tamil Nadu	Thanjavur	Principal	District Court, Thanjavur
HMD courts					
Median	Mean				
decision days	decision day	s State name	District name	e	Court name
1110	1262.84	Bihar	Muzaffarpur		CJM Division (West)
1112	1251.37	Kerala	Thiruvanantl		Addl CJM, Trivandrum
1117	1259.21	Bihar	Aurangabad	•	CJM Division
			-		ACJM GN, Jhalarapatan
1260	1396.46	Rajasthan	Jhalawar		Jhalawar District
1295	1431.39	Bihar	Bhojpur		CJM Division
1311	1448.54	Bihar	Madhubani		CJM Division, Benipatti
1313.5	1462.36	Bihar	Muzaffarpur		CJM Division
			_		CJM Division, Uda-
1329	1430.23	Bihar	Madhepura		Kishunganj
1388	1187.52	Bihar	Sitamarhi		CJM Division, Pupri
1391	1566.07	Bihar	Jehanabad		CJM Division, Arwal
1414	1470	Bihar	Sheohar		CJM Division, Sheohar
					CJM ACJM JM, Jodhpur
1428	1402.76	Rajasthan Jodhpur District		rict	District HQ
	1516.11 Chhattisgarh Surajpur			-	
1554	1516.11	Chhattisgar	h Surajpur		CJM, Surajpur
	1516.11 1591.65	Chhattisgar Orissa	h Surajpur Anugul		CJM, Surajpur CJM, Anugul

Table 2. All-India list of HMD and LMD courts

From this description, it becomes clear that the administrative categorization of a court—as a district or sessions court, or a magistrate's or sessions' court, seems to have greater impact on that court's performance rather than the number of cases adjudicated before that court. This has clear and important policy lessons for resourcing and budgeting of district courts in India.

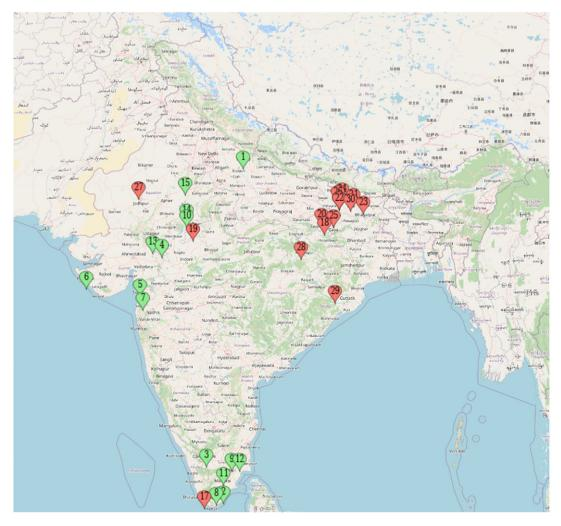


Figure 2. Location of 30 district courts selected for analysis. Source: District Court Performance Dataset (DCPD), 2023.

In the next section of this article, we look at whether the allocation of judges and their term can explain the differences in performance observed in the identified district courts.

4.2. Court performance and judge strength, tenure, and workload

4.2.1. Judge working strength

Both policy measures and scholarly work have emphasized the importance of judges' working strength, given its importance in the planning of resources required for any judiciary (Beenstock and Haitovsky, 2004; Spaić and Dordević, 2022), as well as its impact on access to justice, since it can "capture the extent to which disputes can be resolved at a relatively low cost, without dysfunctional delays and discrimination" (Deseau et al., 2019). For our analysis, judge working strength indicates the number of judges in a court in a given year, assumed to be working at optimum performance.

Figure 3, which describes the total number of judges in a district court over a year and its performance, finds that the LMD courts with between 2 and 21 judges, have decided cases much faster than HMD courts with a similar range of judge strength have been of a similar range, between 3 and 19. HMD courts have taken more than 1000 MDD to decide their cases with this bench strength. This is confirmed in Figure 4,

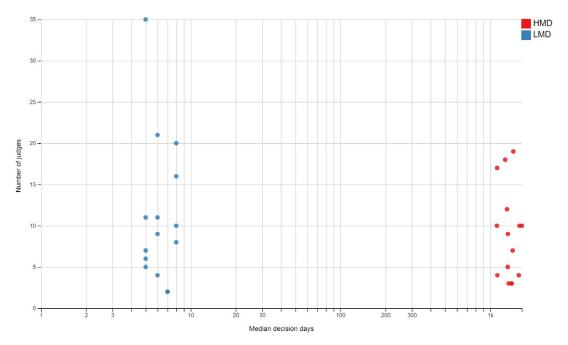


Figure 3. Judge working strength in HMD and LMD courts. Both HMD and LMD courts show a similar range of judge strength.

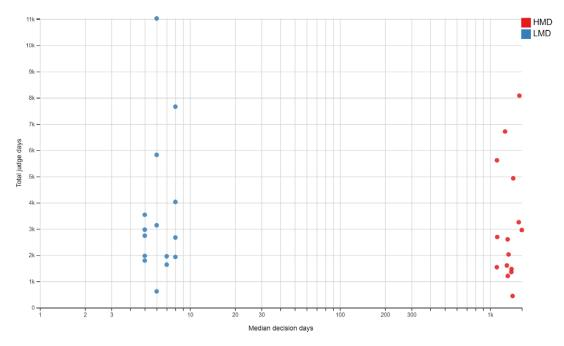


Figure 4. Total judge working days in HMD and LMD courts.

which compares total judge days and MDD. It appears that the LMD courts have mostly observed a higher number of total judge days, with a concentration seen around the 1600–4000 range. HMD courts show a scattered distribution of total judge days, which is slightly lower than the LMD courts, clustering in the 1200–3200 range.

4.2.2. Judge tenure

In addition to the commonly studied measures on number of judges and caseload (de Castro, 2009; Lienhard and Kettiger, 2011), we also looked at the term of a judge in a particular court to see if it has an impact on performance—whether courts with judges remaining in the same court for a longer term perform better (Figure 5) (Teitelbaum, 2006). These measures have not received sufficient focus in earlier Indian studies, which have instead examined specific questions like the mandatory retirement age for judges of the Indian Supreme Court (Kalantry, 2022) or aspects like average hearing time per case by dividing the number of cases in a day with the working hours of courts or the time taken by courts for different categories of hearings (Mandyam et al., 2016). These have not been helpful because a focus on working hours of a court is prone to errors in calculations— courts often reduce or extend their working hours depending on their caseload, and a case may be adjourned without substantial hearing and no detailed explanation, reducing the total number of cases heard per working day.

4.2.3. Judge workload

A substantial body of research has also examined the relationship between judge workload and court performance. Some scholars have argued for the "endogenous productivity hypothesis"—that higher number of files on the court docket improves the efficiency of the judges in resolving cases (Beenstock and Haitovsky, 2004; Dimitrova-Grajzl et al., 2012). However, this has been criticized as it ignores the substantial judicial and institutional constraints that judges face such as their administrative burdens,

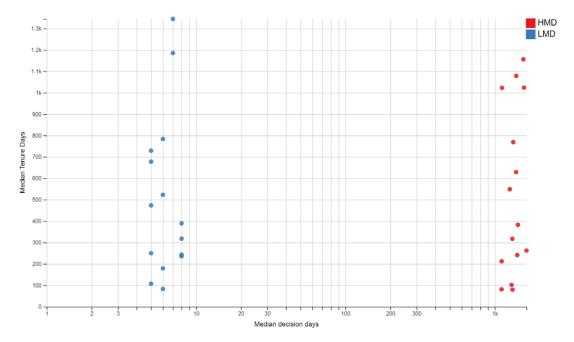


Figure 5. Median Judge Term versus Median Days to Decision for selected district courts, with similar judge tenures for HMD and LMD courts. Index: Blue Dots represent LMD courts, red dots represent HMD courts. Refer to Supplementary material for a detailed table.

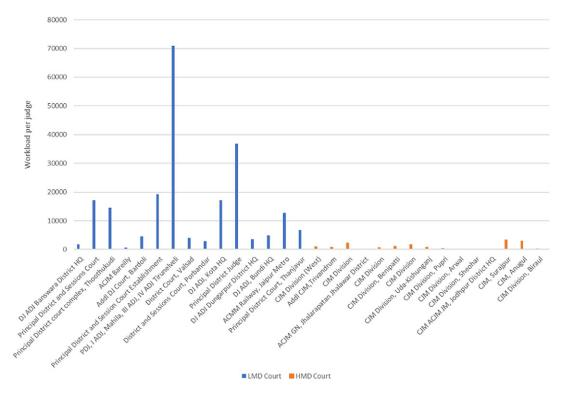


Figure 6. Judge workload in HMD and LMD Courts. LMD courts have larger dockets but decided cases faster.

support from staff, and use of information technology (Johnsen, 2012; Jonski and Mankowski, 2014; Gomes et al., 2016).

Figure 6 compares HMD and LMD courts' workload with its performance expressed as MDD, and shows some interesting results. The formula we use for arriving at judge' annual workload is Workload = Total Cases/Average Judge Count. The median workload for courts in the complete DCPD is 4270 cases per judge.

There is a striking contrast between the workload of the 15 selected high-performing district courts the LMD courts and the low-performing HMD courts, that runs counter to expectations. HMD courts have lower workloads per judge than LMD courts, or in other words, courts where each judge has a heavy docket, seem to decide cases faster. Furthermore, from Supplementary material, we note that the average workload of the high-performing LMD court is more than 200 times that of the low-performing HMD court.

Finally, we conducted a two-sided randomization permutation test for HMD and LMD courts on these four measures, namely the judge working strength, total judge working days, judge tenure, and judge workload. The null hypothesis was that the LMD and HMD measures are from the same distribution. With a significance level of alpha = 0.01, the corresponding null hypothesis cannot be rejected for judge working strength, working days, or tenure.

However, the measure of judge workload gives us different results. With a p-value of 3.10E-06, the null hypothesis can be rejected for judge workload, that is, workload for LMD courts is significantly different from that for HMD courts (see Supplementary material for details).

4.2.4. Observations

From the figures above, we see that neither the total number of judges, nor judge working days in each court accounts for the large difference in performance observed in HMD and LMD courts.

The Indian Supreme Court observed in Malik Mazhar Sultan and Anr v. U.P. Public Service Commission (2006), that "...non-filling of vacancies for a long time, deprives the people of the services of the Judicial Officers. This is one of the reasons for the huge pendency of cases in the courts. It is absolutely necessary to evolve a mechanism to speedily determine and fill vacancies of Judges at all levels." This reflects a common policy assumption that by appointing more judges to a court, the demand for judicial services is matched with its supply, since this means that more cases are decided and pendency is reduced.⁶ However, we observe different results. The total number of judge days and average number of judges are not good indicators of whether a court will demonstrate "high" or "low" MDD in terms of decisions. This is also supported by the results of the two-sided randomization permutation test. The number of judges actually posted to the court, as well as the active number of days the judge heard cases in the period of our interest, are similar across the HMD and LMD courts. This ties in with the observations of other Indian scholars that "there is no evidence that previous increases in judicial strength by themselves have indeed reduced backlog" (Krishnaswamy et al., 2018).

Similarly, there seems to be no correlation between the length of a judge's term in a particular court and the performance of that court. A simple explanation for this result could be, as the Supreme Court of India, N. C. M. S (2015) report observes, in the long term, the total number of "judicial hours" required for disposing a court's caseload is an important measure to target for case pendency management. We extend this observation to suggest that the quality of judicial time spent is critical, and not the total number of days that a judge spends at a court to ensure that the backlog of cases is cleared and that the backlog is not continuously extended.

A counterintuitive result from our study is also that the workload per judge is actually *lower* in HMD courts, supported by the different distributions of the workload measure in HMD and LMD courts in the randomization permutation test. This is counter to the common understanding that district courts are slow due to overburdened judges, which understanding is also historical—in the 1980s, McCree (1981), Posner (1985), and Gabrys (1998) assumed that the number of judges determine a court's output, and so, it was argued that to solve the caseload problem in US courts, the judiciary should be expanded. In fact, as mentioned earlier, Beenstock and Haitovsky (2004) note that only adding more judges will make existing judges adapt their behavior and reduce their case disposal numbers. They therefore conclude that the case backlog does not depend on the working strength of the court (p. 366).

One explanation for the result of our analysis could be owing to the use of a fixed "input–output" method, as practiced in India, as well as in American and English courts. Usually, this occurs where the size of a court bench is decided on the basis of the amount of "judge time" required for a specific category of case, and so, a set number of judges (input) is fixed, based on the number of cases disposed (output). Following the approach suggested by Cooter (1983) and Posner (1993), Beenstock and Haitovsky (2004) find that this may not be appropriate as these "input" and "output" coefficients of bench strength are not fixed but vary based on the caseload. This suggests that judges value leisure and dislike effort in judging. The trade-off between deciding more cases (and so, exerting more effort) or underperformance, as measured by case backlog, results in optimizing behavior by judges. Similar to other service providers, where the caseload of a court is high, judges dispose of more cases when under pressure, and so the overall performance of their court increases (p. 352).

Of these four measures, workload is the only one that takes the number of cases filed into account, and is the only one that demonstrates significant difference between HMD and LMD courts, with workload per judge being lower in low-performing courts. This seems to indicate that the nature of cases filed has an

⁶ Courts have expounded this policy in case law. In Malik Mazhar Sultan & Anr v. U.P. Public Service Commission, the Supreme Court issued detailed guidelines for filling up vacancies in the lower judiciary through direct recruitment. It noted with concern that long-term vacancies deprived people of the services of the judicial officers and resulted in delay in dispensation of justice. This decision is noted with approval in succeeding cases, with the latest exposition in Vivek Kaisth & Anr. v. State of Himachal Pradesh, Civil Appeal Nos.6233-6234/2023.

important effect on court performance, a measure that we analyze in the section "Court Performance and the Significance of Type of Cases."

4.3. Case management practices and court performance

From an analysis of judges of the district courts, we turn to query available data on the administrative side of these courts. Caseload management is an essential part of court functioning. An efficient management of cases guarantees adjudication and speedy disposal of cases, and therefore aiding in prevention of delays and pendency of cases (Amirapu, 2021). It may also help in the allocation of judicial resources and judges to specific courts or cases. The objective of a well-functioning caseload management system is essentially to put the court's cognitive ability to best use by reducing the time it takes for the preparation of cases (Gupta and Bolia, 2024) ("homework") before it is heard by the judges.

In the DCPD, we calculate the mean and median days between the date a case is first filed and the date of its first hearing, as an indication of the administrative efficiency of district courts (Figure 7).

4.3.1. Observations

High-performing courts show better administrative efficiency in case management. On average, these courts take less than 100 days from filing, for listing a matter for the first hearing. Contrary to these findings, low-performing district courts take more than 800 (median) days to list matters for the first hearing. This indicates that administrative processes and structures play a key role in court performance. Moreover, a majority of cases heard by both HMD and LMD courts are criminal cases, and this result goes against official strictures regularly issued by the Supreme Court to subordinate courts to ensure that criminal trials do not prolong unreasonably, and in no case, more than 6 months, to maintain "people's faith in the rule of law and efficacy of the legal system" (Choudhary, 2018). The Civil Rules of Practice

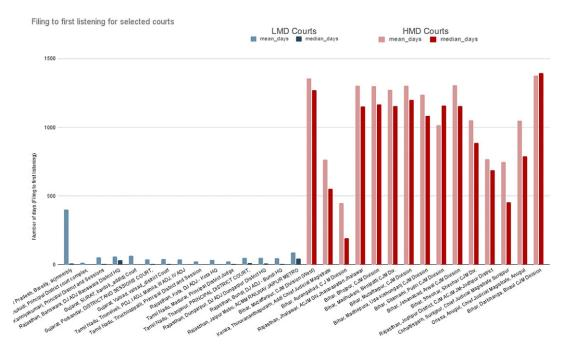


Figure 7. Mean and median days between case filing date and first hearing date. HMD courts take much longer for the first hearing after a case is instituted.

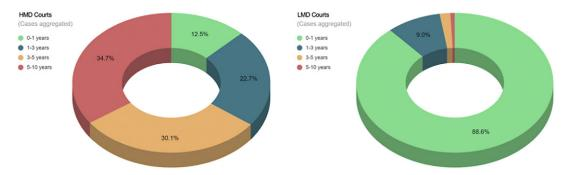


Figure 8. Distribution of age of cases for HMD and LMD courts. Cases taking more than 5 years to decide constitute over 30% of HMD court cases.

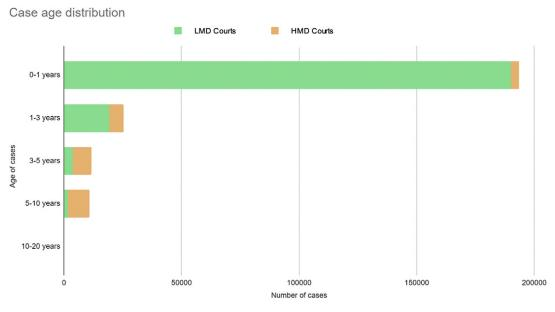


Figure 9. Number of cases in HMD and LMD courts based on years taken to decide.

issued by various state High Courts also mandate that the disposal of criminal matters should be preferred among those cases ready for hearing.⁷

4.4. Court performance and distribution of age of cases

Earlier studies have focused on variables affecting judge time such as the total number of judgments and time needed to make those judgments (Yeung et al., 2022). These ignore important factors that affect the judge's ability to decide, such as the time taken between the filing until first hearing and the distribution of the age of cases. We verify these factors in LMD courts and HMD courts by following the categorization adopted by the NJDG (Figures 8 and 9).

⁷ See, for instance, The Karnataka Civil Rules of Practice, 1967, Rule 35; Delhi Court Rules (Practice in the trial of civil suits) Part K(a) Rule 2.

4.4.1. Observations

In our selected courts, LMD courts decided a majority of cases within the first year from filing date. In HMD courts, a substantial proportion of cases (nearly 65%) have taken between 3 years and 10 years for disposal.

There could be various explanations to this result. HMD courts may mainly be deciding "hard" cases, which engage with difficult questions of law substantively, and require high investment of time and resources of the court in decision-making. The nature of a case is determined by its subject matter, and by whether judges classify that as a "hard" or an "easy" case. These terms are not defined and could have different meanings among courts. Caseload pressure on judges ensures that judges manage court time efficiently by applying case management techniques (Rao, 2022). Judges put in effort by being better prepared for cases or, most likely, use what Beenstock and Haitovsky (2004) refer to as "homework" cases, "that do not strictly require court-time" (p. 354).

4.5. Court performance and the significance of type of cases

Beenstock (2001), in his analysis of Israeli magistrate courts and district courts, observed that certain categories of cases—"case types"—required little or less courtroom time, and thus the case completion time varied by types of courts (here, criminal v/s civil courts). In his study on the state courts of the first degree in Brazil, de Castro (2009) considered cross-court differences in the types of cases handled to explain the variation in productivity. It was observed that case proceedings and processes were largely dependent on the composition of the court docket in terms of the nature of the cases (p. 37). To determine the significance of the type of case to court performance in our dataset, we took all cases instituted in 2017 in our compiled list of 30 courts and classified the cases filed under them into the following categories: Civil, Criminal, Commercial, Property, and Motor Vehicles Act. A total of 104,602 cases were filed in the concerned 30 courts over a period of 1 year, which we categorized into these 5 major classifications. We then queried whether there is a difference in the type of cases instituted in HMD and LMD courts that may have an impact on their performance.

4.5.1. Case types and their meaning

- (i) Civil cases: A civil case is instituted under the CPC, 1908 when there has been a conflict between institutions or people, generally of a monetary nature. A person makes their grievances known to the court by filing a "complaint" of being harmed by the actions of a natural or legal person. For the purposes of this classification, "Family" cases, dealing with issues of divorce, child custody, maintenance, and the like have been included in the civil case categorization.
- (ii) Criminal cases: The CrPC, 1973 establishes the process for submitting a report or complaint, the ensuing trial, and other elements of criminal law related to an investigation, bail, and so forth. A criminal case originates when a person is convicted of committing an offence under the Indian Penal Code.
- (iii) **Commercial cases**: Any case involving matters of commercial significance is categorized as "commercial." We have identified Trademark applications, Trust Original Petitions, Company Miscellaneous Applications, and other financial suits under this broad category.
- (iv) Property cases: There are roughly 18 statutes that concern themselves with property matters in India. They range from those relating to registration, transfer and sale of property, to limitation, succession, and partition matters. The bulk of cases in the DCPD fall under the Transfer of Property Act, 1882, the Rent Control Act, 1948, and the Registration Act, 1908.
- (v) Motor vehicle cases: The Motor Vehicles Act, 1988 provides for legislative provisions dealing with the licensing, registration, offences, penalties, and so forth related to motor vehicles. Most cases under the DCPD relate to accident claims in the form of revision petitions or execution thereof.

4.5.2. Observations

In keeping with the observations under Section 4.1.1, we observe that LMD courts hear a much larger number of cases overall than HMD courts, counter to the expectation that slower courts would be the ones



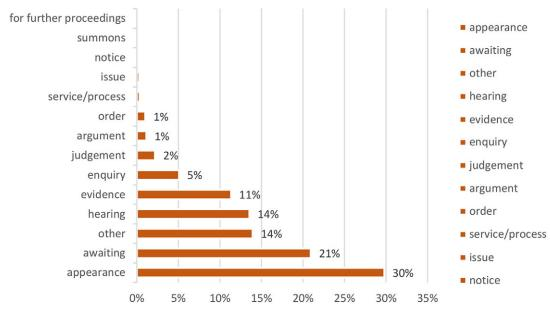
Figure 10. Types of cases filed in HMD Courts and LMD Courts. Criminal matters constitute the bulk of cases in both kinds of courts.

overburdened by a high number of cases. In 2017, HMD courts heard a total of 22,690 cases, while LMD courts heard 81,912 cases. Of these, the majority of cases in both kinds of courts were criminal cases, comprising 80% of LMD and 90% of HMD court caseloads. There are some other differences in the case mix, with "property" cases, commonly believed to take longer to decide, being a more significant presence in HMD courts (6%) in contrast with LMD courts (0.2%) (Figure 10). However, with the overall numbers of property cases being low (1% of the total set), we do not believe that case type analysis is sufficient to account for the differences in performance observed in LMD courts and HMD courts.

Of course, while this set of cases is labeled overall as "criminal," "civil," and so forth, there are clear differences in the way they move through the LMD courts and HMD courts—the MDD of criminal cases in LMD courts was only 2 days in 2018, while the same measure stands at 541 days in the HMD courts. So, "criminal" or "civil" cases encompass a wide range of asks from these district courts.

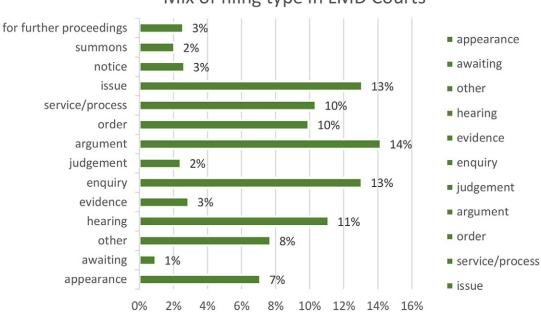
4.5.3. Procedural stages of a case

Another indication of the difference in types of cases in the DCPD is in the procedural category that each entry is allocated. Both civil and criminal matters are characterized by several procedural stages involving back-and-forth movement of cases between different stages, and can result in matters getting stalled at each stage of the trial. In addition to the subject matter, case entries also have a procedural designation based on the stage of proceedings, such as an "appearance" case or a "hearing" case. For the purposes of this article, we study this procedural designation as the "type of filing" in LMD and HMD courts, and find notable differences in the composition of the two (Figures 11 and 12).



Mix of filing type in HMD Courts

Figure 11. Mix of filing type in HMD courts. Cases classified at the earlier stages of proceedings are a significantly higher percentage of cases in HMD courts.



Mix of filing type in LMD Courts

Figure 12. Mix of filing type in LMD courts. Cases classified at the earlier stages of proceedings are a significantly lower percentage of cases in LMD courts.

4.5.4. Observations

"Appearance" and "awaiting" cases, that do not necessarily move a case forward (Daksh, 2020), make up over 50% of the cases in HMD courts, while they constitute only 8% of cases in LMD courts. LMD courts, by contrast, hear cases with procedural designations across the lifecycle of a trial, including more cases labeled "argument" (14% in LMD vs. 1% in HMD courts) and "order" (10% in LMD vs. 1% in HMD courts). "Awaiting" cases across both types of courts take longer to decide (161 median days) than "argument" (3 median days) or "order" (4 median days) cases. Interestingly, "appearance" cases seem to behave very differently in the two kinds of courts, with appearance cases in HMD courts taking 394 median days to decide, while they take only 3 days to decide in LMD courts.

Two important factors impacting performance emerge from this analysis. First is the nature of the cases that the HMD and LMD courts hear, not just in their subject matter but in the nature of the dispute itself, and of the litigants and lawyers appearing before these courts, consistent with Galanter's classic "party capability" theory (Galanter, 1975).⁸ Second, this analysis indicates that the administrative wherewithal of the court, that is, its ability to ensure parties appear and move forward through the stages of trial has a significant impact on its performance.

It should be noted that while procedural labels, in keeping with the Civil and CrPCs, usually indicate different stages of a single case, each new procedural stage of a case may form a separate entry on the e-courts platform, from which the DCPD is constructed. This may introduce variability in how the overall caseload in district courts is counted. In addition, earlier reports have noted that the stages of proceedings have been described too broadly, written in free text or with several typographical errors, making it difficult to interpret and analyze (Mandyam et al., 2016; Daksh, 2020).

5. Summary findings

Our study departs from the general understanding by showing that in a district court in India, the **total number of days** when a judge is involved in adjudicating cases and the **number of judges** in that court **do not impact the performance** of that court in terms of time taken by the court to decide cases, **without regard to the nature of cases adjudicated by that court**. In fact, the number of judges in a court at a given day as well as the number of days that each judge of a district court actively hears cases remain similar across LMD and HMD courts. Furthermore, despite a much lower than average caseload per judge, several district courts remain low performing. This indicates that the **nature of cases filed** before a district court has a **stronger impact on that court's performance** rather **than the number of cases adjudicated** before that court. In fact, our results can support a conclusion that caseload pressure improves performance, and merely increasing the number of judges may be self-defeating since it could lead to the existing judges reducing their work, by putting in less effort at case disposals. Administratively, the courts of the **principal DJ perform better** than the CJM and CMM courts. Our findings on the importance of administrative factors are confirmed when we find that the procedural stage of a case in the life cycle of decision-making has a higher impact on the days to decision than the subject matter of the case.

We observe that there is no difference between the performance of the courts with high and low judge strength. The **term of a judge does not** appear to **impact the court's performance** as we measure it. So, courts where judges remain in office in the same court for a longer term do not necessarily perform better than those where judges' term is less than 1 year (in some cases, between 3 and 4 months). The average term of a district court judge is **1.4 years**. Lower court judges **do not enjoy security of term**. There is a **wide variation in the median term** of a district court judge, ranging from 79 days to 1345 days.

⁸Galanter explains that there is an important distinction between "repeat players," namely, organizations whose activities frequently involve litigation, and "one-shotters," individuals who have rare encounters with courts, and lack the superior material resources and strategies deployed by repeat players including the best lawyers and ability to pay for extensive legal research and case preparation, which equips them to better absorb costs of delayed litigation.

Between 2010 and 2018, across all categories of cases, there is a steady increase in the total number of cases decided within the first year from filing. Against this, the number of cases that have taken between 5 and 10 years for final judgment have also increased. Judges seem to take a clearly **different approach deciding cases that are "easy"** where justice seems to be delivered quickly, **and perceived as "hard cases"** which suffer inordinate delays in decision-making. LMD courts have **better managed case listing** practices and take around 3 months to list matters for the first hearing.

6. Conclusion

District courts are the first point of institutional contact for the public with the judiciary. Their performance therefore assumes high importance in the overall health of the judiciary. As Krishnan et al. (2014) poignantly observe, the lower tier of the Indian judiciary, just as the upper judiciary, adjudicates on important issues of socioeconomic relevance. Therefore, it becomes the primary protector of rights and an important starting point for enabling access to justice.

As we explain above, historically, several measures to evaluate court performance have been developed and used internationally. Our choice of using the number of median days for a court working at optimal capacity to decide a case is common practice across courts at the European Union⁹ (European Commission for the Efficiency of Justice, n.d.) and the United States, which measure has been independently verified in earlier studies and accepted as a valid measure of performance across these jurisdictions. This has an important, positive economic impact (OECD, 2018).

Our detailed statistical analysis of publicly available case-related data from district courts across the country between 2010 and 2018 reveals several surprising, and even counterintuitive findings. To explain the reasons for this will require a deeper analysis of the systemic and cultural factors affecting judicial decision-making at India's lower courts, which we do not attempt here. Our analysis is also impacted by the quality of data on the lower judiciary available in the public domain. Despite several authors pointing to the importance of well-functioning courts for economic development (Djankov et al., 2003; Chemin, 2009; Visaria, 2009; Chemin, 2012; Ponticelli and Alencar, 2016; Kondylis and Stein, 2018; Boehm and Oberfield, 2020; Amirapu, 2021; Rao, 2022), much remains to be done to improve the overall quality of data that is available for research to inform better policymaking on court performance in the country. This study therefore focuses on highlighting the key findings as revealed by the datasets, which can serve as useful pointers for future research on the topic and can provide important empirical evidence to assist policymakers in strengthening the case for urgent reform in this area.

In understanding the factors which determine the courts' performance, our findings paint an overall modest picture of India's district courts which is similar to lower courts in other countries—of high case backlog and increasing pressure on judges for matter disposals. We suggest that the dominant policy narrative where the focus remains concentrated on supply side solutions to reduce pendency and delays does not improve how the system actually functions.

We find that the nature of cases filed before a district court is an important determinant of court performance, not so much its workload. Our findings that the number of judges or judge days remain similar across the HMD and LMD district courts runs counter to the dominant/official narrative that India's lower courts are unable to perform effectively and that they take an inordinate amount of time to decide cases due to overburdened judges.¹⁰ However, we should be cautious. Our findings cannot be interpreted to mean that the number of judges per court should be further reduced, or that the caseload per judge should be increased, further exhausting district judges, as there may be "some unobserved trade-off"

⁹ A 2019 study by the Council of Europe Commission for the Evaluation of the Efficiency of Justice on the functioning of judicial systems in the European Union measured the length of court proceedings using disposal times and identified that a 1% increase in efficiency boosted the growth rate of the number of firms by 0.04%.

¹⁰ Aithala et al. (2021) suggest that increasing access to courts may be a more useful policy measure to target case pendency in India's district courts than adding more judges. They do not find a statistically significant relationship between the number of judges per district court and the pendency of cases not resolved for more than 10 years.

between quantity and quality" of cases disposed of. Our results seem to be consistent with recent acknowledgments by judges themselves that merely appointing more judges to a district court is *not* the only solution to reduce court backlog (Tripathi, 2022). Our analysis clearly shows that policymaking for lower courts should keep in mind the contextual setting of the court, including geographic location, administrative nature of the cases they handle as well as caseload distribution. These should inform resource allocations for the district judiciary.

The project faces familiar challenges of lack of standardization, large data gaps and incorrect classification associated with using case-related public datasets *as is* without modifications. However, to enable robustness of our analysis, we have undertaken substantial data verification checks and filtered the datasets to ensure that inaccuracies and incompleteness in the datasets is eliminated. The study's findings are therefore validated on this basis. We caution that measures to improve court performance cannot work in isolation. These need to be supported by a major revamp of the provision of free legal aid programs to reach the maximum number of people.

Supplementary material. The supplementary material for this article can be found at http://doi.org/10.1017/dap.2024.24.

Data availability statement. Data necessary to replicate the results of this article are available here: https://www.kaggle.com/datasets/himanshupayal/e-courts-judicial-data.

Acknowledgments. The authors thank the administration at the National Law School of India University and the Indian Institute of Science for supporting the collaborative project. The authors would also like to thank the colleagues at both these institutions as well subject experts. The authors would also like to thank xKDR and Daksh for their valuable contributions to the paper. Their insightful interventions helped us structure the paper better. Finally, the authors extend their appreciation to Justice Srikrishna for his very relevant and insightful questions, which played a pivotal role in giving direction to the paper. The authors are grateful to the editorial team of this journal and the anonymous reviewers for their helpful comments. A preprint version of this article has been published on SSRN.

Author contribution. Varsha Aithala, Anushka Sachan, and Srijoni Sen were involved in conceptualization, writing, formal analysis, and editing, with Varsha Aithala and Anushka also contributing to resources. Furthermore, Srijoni Sen contributed to methodology, supervision, and project administration. Himanshu Payal focused on data curation and validation, methodology, software, and visualization. Chiranjib Bhattacharya contributed to conceptualization, methodology, validation, software, and visualization. He also worked on supervision and project administration.

Funding statement. This work received no specific grant from any funding agency, commercial, or not-for-profit sectors.

Competing interest. The authors declare none.

References

- Agrell PJ, Mattsson P and Månsson J (2020) Impacts on efficiency of merging the Swedish district courts. Annals of Operations Research 288(2), 653–679.
- Ahsan RN (2013) Input tariffs, speed of contract enforcement, and the productivity of firms in India. *Journal of International Economics* 90(1), 181–192. https://doi.org/10.1016/j.jinteco.2012.11.006.
- Aithala V, Sudheer R and Sengupta N (2021) Justice delayed: A district-wise empirical study on the Indian judiciary. *Journal of Indian Law and Society 12*(1), 106.
- Amirapu A (2021) Justice delayed is growth denied: The effect of slow courts on relationship-specific industries in India. Economic Development and Cultural Change 70(1), 415–451. https://doi.org/10.1086/711171.
- Balakrishnan KG (2008) Judiciary in India: Problems and prospects. JILI 50(4), 461.
- Beenstock M (2001) The productivity of judges in the courts of Israel. Israel Law Review 35, 249.
- Beenstock M and Haitovsky Y (2004) Does the appointment of judges increase the output of the judiciary? *International Review of* Law and Economics 24(3), 351–369. https://doi.org/10.1016/j.irle.2004.10.006.
- Beldowski J, Dabros L and Wojciechowski W (2020) Judges and court performance: A case study of district commercial courts in Poland. *European Journal of Law and Economics* 50(1), 171–201.
- Boehm J and Oberfield E (2020) Misallocation in the market for inputs: Enforcement and the organization of production. *Quarterly Journal of Economics* 135(4). https://doi.org/10.1093/qje/qjaa020.
- Chandra A, Hubbard WHJ and Kalantry S (2017) The supreme court of India: A people's court? *Indian Law Review 1*(2), 145. Chemin M (2007) The Impact of the Judiciary on Economic Activity. *Cahiers de recherche 0724 CIRPEE*, 15–16.
- Chemin M (2009) The impact of the judiciary on entrepreneurship: Evaluation of Pakistan's "access to justice Programme". Journal of Public Economics 93(1–2), 114–125. https://doi.org/10.1016/j.jpubeco.2008.05.005.

- Chemin M (2012) Does court speed shape economic activity? Evidence from a court reform in India. The Journal of Law, Economics, & Organization 28(3), 460–485. https://doi.org/10.1093/jleo/ewq014.
- Choudhary AA (2018) No stay on trial for more than six months except in exceptional situations: SC. The Times of India. Available at https://timesofindia.indiatimes.com/india/no-stay-on-trial-for-more-than-six-months-except-in-exceptional-situations-sc/articleshow/ 63524108.cms.
- Christensen RK and Szmer J (2012) Examining the efficiency of the U.S. courts of appeals: Pathologies and prescriptions. International Review of Law and Economics 32(1), 30–37. https://doi.org/10.1016/j.irle.2011.12.004.
- Cooter R (1983) The objectives of private and public judges. Public Choice 41(1), 107–132.
- Dakolias M (1999) Court Performance Around the World: A Comparative Perspective. World Bank Technical Paper 430. Washington, DC: World Bank.
- Daksh (2020) Deciphering Judicial Data: DAKSH's Database.
- **Dawer A** (2022) Analysing Judicial Efficiency of Indian courts. CSEP Discussion Note 12. New Delhi: Centre for Social and Economic Progress.
- de Castro AS (2009) Court performance in Brazil: Evidence from judicature-level data. https://doi.org/10.2139/ssrn.2612941.
- Demirovic A, Jasarevic A and Berg AH (2016) Court Performance Management.
- Deseau A, Levai A and Schmiegelow M (2019) Access to justice and economic development: Evidence from an international panel dataset. Available at https://EconPapers.repec.org/RePEc:ctl:louvir:2019009.
- Development Data Lab (2021) DDL Judicial Data Portal. Available at https://www.devdatalab.org/judicial-data.
- Dhavan R (1977) The Supreme Court of India: A Socio-Legal Critique of its Juristic Techniques. Bombay: N.M. Tripathi.
- Dhavan R (1978) The Supreme Court under Strain: The Challenge of Arrears. Bombay: N.M. Tripathi.
- Dhavan R (1986) Litigation Explosion in India. Bombay: N.M. Tripathi.
- Dimitrova-Grajzl V, Grajzl P, Sustersic J and Zajc K (2012) Court output, judicial staffing, and the demand for court services: Evidence from Slovenian courts of first instance. *International Review of Law and Economics* 32(1), 19–29.
- Djankov S, Glaeser EL, Porta R, Lopez-De-Silanes F and Shleifer A (2003) The new comparative economics. Journal of Comparative Economics 31(4), 595–619. https://doi.org/10.1016/j.jce.2003.08.005.
- Engel C and Weinshall K (2020) Manna from heaven for judges: Judges' reaction to a quasi-random reduction in caseload. *Journal* of Empirical Legal Studies 17(4), 722–751.
- Espinosa R, Desrieux C and Wan H (2017) Fewer courts, less justice? Evidence from the 2008 French reform of labor courts. *European Journal of Law and Economics* 43(2), 195–237.
- **European Commission for the Efficiency of Justice (CEPEJ)** (n.d.) *Evaluation of judicial systems*. Available at https://www. coe.int/en/web/cepej/cepej-work/evaluation-of-judicial-systems.
- Gabrys ME (1998) A shift in the bottleneck: The appellate caseload problem twenty years after the creation of the Wisconsin court of appeal. *Wisconsin Law Review 5*, 1547–1594.
- Galanter M (1975) Why the 'Haves' Come Out Ahead: Speculations on the Limits of Legal Change. Law and Society Review 9.95. In Kennedy D and Fisher WW (eds.) The Canon of American Legal Thought. Princeton: Princeton University Press, pp. 481–546.
- Garth BG and Cappelletti M (1978) Access to justice: The newest wave in the worldwide movement to make rights effective. Articles by Maurer Faculty, 1142. Available at https://www.repository.law.indiana.edu/facpub/1142.
- Gomes AO, Guimaraes TA and Akutsu L (2016) The relationship between judicial staff and court performance: Evidence from Brazilian state courts. *International Journal for Court Administration* 8(1), 12–19. https://doi.org/10.18352/ijca.214.
- Government of India (2017) India: Three Year Action Agenda 2017–18 to 2019–20. Sansad Marg, New Delhi: NITI Aayog.
- Government of India (2023) NITI Aayog. List of 112 Aspirational Districts [pdf]. Available at https://www.niti.gov.in/sites/default/files/2023-07/List-of-112-Aspirational-Districts%20%281%29.pdf.
- Gupta M and Bolia NB (2024) Factors affecting efficient discharge of judicial functions: Insights from Indian courts. Socio-Economic Planning Sciences 91. 1–13. https://doi.org/10.1016/j.seps.2023.101755.
- Ippoliti R and Tria G (2020) Efficiency of judicial systems: Model definition and output estimation. *Journal of Applied Economics* 23(1), 385–408. https://doi.org/10.1080/15140326.2020.1776977.
- Jha AK (2012) "Administrative Tribunals of India": A Study in the Light of Decided Cases. https://doi.org/10.2139/ssrn.1989780.
- Johnsen JT (2012) The European Commission for the efficiency of justice reforming European justice systems-'Mission impossible?'. *International Journal for Court Administration* 4(3), 1–19. https://doi.org/10.18352/ijca.83.
- Jonski K and Mankowski D (2014) Is sky the limit? Revisiting 'exogenous productivity of judges' argument. *International Journal of Court Administration* 6(2), 53–72.
- Kalantry S (2022) The Unintended Consequences of Term Limits for Justices of the U.S. Supreme Court: Lessons from Comparative Study of the Indian Supreme Court. *Tulane Journal of International and Comparative Law 30*(1), 43–84.
- Kondylis F and Stein M (2018) The speed of justice, working papers, HAL.
- Krishnan JK, Kavadi SN, Girach A, Khupkar D, Kokal K, Mazumdar S, Nupur PG, Sen A, Sodhi A and Shukla BT (2014) Grappling at the grassroots: Access to justice in India's lower tier. *Harvard Human Rights Journal 27*, 151–189.
- Krishnaswamy S, K. Sivakumar S and Bail S (2018) Legal and judicial reform in India: A call for systemic and empirical approaches. *Journal of National Law University Delhi*, 2(1), 1–25. https://doi.org/10.1177/2277401720140101.
- Kumar D and Singh RM (2022) Exploring court performance and developing its scale. International Journal for Court Administration 13(1), 3. https://doi.org/10.36745/ijca.399.
- Law Commission of India (1987a) Report No. 120 Manpower Planning in Judiciary: A Blueprint.

- Law Commission of India (1987b) Access to exclusive forum for victims of motor accidents under motor vehicles act, 1939. 119 Report. The Eleventh Law Commission issued by the Government of India, Ministry of Law and Justice, Department of Legal Affairs, New Delhi.
- Law Commission of India (2014) Arrears and Backlog: Creating Additional Judicial (wo)manpower. Report No. 245 Order No. A-45012/1/2012-Admn.III (LA) dated the 8th October, issued by the Government of India, Ministry of Law and Justice, Department of Legal Affairs, New Delhi.
- Lienhard A and Kettiger D (2011) Research on the caseload management of courts: Methodological questions. Utrecht Law Review 7(1), 66–69.
- Mahadik D (2018) Analysis of Causes for Pendency in High Courts and Subordinate Courts in Maharashtra. Hyderabad: Administrative Staff College of India, pp. 641–822.
- Malik Mazhar Sultan & Anr v. U.P. Public Service Commission (2006) *Civil Appeal No. 1867 of 2006 Supreme Court of India.* Available at https://indiankanoon.org/doc/1617723/.
- Mandyam K, Narasappa H, Tirumalai RS and Murthy K (2016) Decoding delay: Analysis of court data. In Narasappa H and Vidyasagar S (eds.), *State of the Indian Judiciary: A Report by DAKSH*. Lucknow: DAKSH and EBC, pp. 3–24.
- Manivannan P, Thomas S and Zaveri-Shah B (2023) Helping Litigants make informed choices in resolving debt disputes. The Leap Blog. Available at https://blog.theleapjournal.org/2023/06/helping-litigants-make-informed-choices.html#gsc.tab=.
- Marciano A, Melcarne A and Ramello GB (2019) The economic importance of judicial institutions, their performance and the proper way to measure them. *Journal of Institutional Economics* 15(1), 81–98.
- McCree WH (1981) Bureaucratic justice: An early warning. University of Pennsylvania Law Review 129, 777–797. Available at https://scholarship.law.upenn.edu/penn_law_review/vol129/iss4/1.
- Micevska M and Hazra AK (2004) The problem of court congestion: Evidence from Indian lower courts. https://doi.org/10.22004/ ag.econ.18750.
- Ministry of Law and Justice, Government of India (2022) National Mission for Justice Delivery & Legal Reforms. Available at https://pib.gov.in/PressReleaseIframePage.aspx?PRID=1843359.
- Mishra S (2023) 'Cyclic syndrome' of arrears and efficiency of Indian judiciary. SN Business Economics 3(6), 1–27. https://doi.org/ 10.1007/s43546-022-00377-1.
- National Judicial Data Grid (2023) District and Taluka Courts of India. Available at https://njdg.ecourts.gov.in/njdgnew/?p=main/pend_dashboard.
- Organisation for Economic Cooperation and Development (2018) Best Practices for Performance Budgeting. Available at https://one.oecd.org/document/GOV/PGC/SBO(2018)7/en/pdf.
- Peter De Souza S (2022) Epistemic Diversity and Voices from the Global South: Countering the Managerial Implications of Measuring Justice. Designing Indicators for a Plural Legal World (Global Law Series) (140–142). Cambridge: Cambridge University Press. https://doi.org/10.1017/9781009091275.001
- Ponticelli J and Alencar L (2016) Court enforcement, Bank loans, and firm investment: Evidence from a bankruptcy reform in Brazil. *The Quarterly Journal of Economics 131*(3), 1365–1413. https://doi.org/10.1093/qje/qjw015.
- Posner RA (1985) An economic theory of criminal law. Columbia Law Review 85, 109-147.
- **Posner RA** (1993) What do judges and justices maximize? (the same thing everybody else does). *Supreme Court Economic Review* 3, 1–41. https://doi.org/10.1086/scer.3.1147064.
- Press Information Bureau, Government of India (2024). Available at https://pib.gov.in/PressReleasePage.aspx?PRID=1910433.
- Rabiyath S and Rupakula RV (2010) Disposal rates, pendency, and filing in Indian courts: An empirical study of the two states of Andhra Pradesh and Kerala. In Babu PG, Thomas E, Raja AV, Hans-Bernd S and Somashekar TS (eds.), *Economic Analysis of Law in India: Theory and Application*. New Delhi: Oxford University Press.
- Rankin GC (1925) Report of the Civil Justice Committee. Government of India, Central Publication Branch. Available at https://archive.org/details/dli.csl.752.
- Rao M (2022) Front-line courts as state capacity: Evidence from India. Available at https://steg.cepr.org/publications/front-linecourts-state-capacity-evidence-india.
- Robinson N (2013) Structure matters: The impact of court structure on the Indian and U.S. supreme courts. American Journal of Comparative Law 61(1), 173.
- Rosales-Lo Pez V (2008) Economics of court performance: An empirical analysis. *European Journal of Law and Economics 25*, 231–251. https://doi.org/10.1007/s10657-008-9047-9.
- Sathe SP (2002) Judicial Activism in India. New Delhi: Oxford University Press.
- Schauffler RY (2007) Judicial accountability in the US state courts: Measuring court performance. Utrecht Law Review 3, 112–128. https://doi.org/10.18352/ulr.40.
- Schneider MR (2005) Judicial career incentives and court performance: An empirical study of the German labour courts of appeal. *European Journal of Law and Economics 20*, 127–144.
- Spaić B and Dordević M (2022) Less is more?: On the number of judges and judicial efficiency. *Pravni zapisi 13*(2), 421–445. https://doi.org/10.5937/pravzap0-41043.
- Staats JL, Bowler S and Hiskey JT (2005) Measuring judicial performance in Latin America. Latin American Politics and Society 47(4), 77–106.
- Supreme Court of India (2008) Court News, Issue 1. Available at https://main.sci.gov.in/pdf/CourtNews/2008 issue_1.pdf.

- Supreme Court of India, N. C. M. S (2015) Baseline Report on Human Resource Development Strategy. Available at https:// main.sci.gov.in/pdf/NCMS/Human%20Resource%20Development%20Strategy.pdf.
- Teitelbaum JC (2006) Age and tenure of the justices and productivity of the U.S. Supreme Court: Are term limits necessary. *Florida State University Law Review 34*, 161.
- Tripathi A (2022). Doubling number of judges no solution to pendency of cases, says Supreme Court. Deccan Herald. Available at https://www.deccanherald.com/national/doubling-number-of-judges-no-solution-to-pendency-of-cases-says-supreme-court-1166786.html.
- Visaria S (2009) Legal reform and loan repayment: The microeconomic impact of debt recovery tribunals in India. American Economic Journal: Applied Economics 1(3), 59–81.
- Voigt C (2016) The compliance and implementation mechanism of the Paris agreement. Review of European, Comparative & International Environmental Law 25(2), 161–173.
- Yeung TYC, Ovádek M and Lampach N (2022) Time efficiency as a measure of court performance: Evidence from the court of justice of the European Union. *European Journal of Law and Economics* 53, 209–234. https://doi.org/10.1007/s10657-021-09722-5.

Cite this article: Aithala V, Sachan A, Sen S, Payal H and Bhattacharya C (2024). Decision time: illuminating performance in India's district courts. *Data & Policy*, 6: e32. doi:10.1017/dap.2024.24